



Class XI : Physics Chapter 8 : Mechanical Properties And Solids

Questions and Solutions | Exercises - NCERT Books

Question 1:

A steel wire of length 4.7 m and cross-sectional area 3.0×10^{-5} m² stretches by the same amount as a copper wire of length 3.5 m and cross-sectional area of 4.0×10^{-5} m² under a given load. What is the ratio of the Young's modulus of steel to that of copper?

Answer

Length of the steel wire, $L_1 = 4.7 \text{ m}$

Area of cross-section of the steel wire, $A_1 = 3.0 \times 10^{-5} \text{ m}^2$

Length of the copper wire, $L_2 = 3.5 \text{ m}$

Area of cross-section of the copper wire, $A_2 = 4.0 \times 10^{-5} \text{ m}^2$

Change in length = $\Delta L_1 = \Delta L_2 = \Delta L$

Force applied in both the cases = F

Young's modulus of the steel wire:

$$Y_1 = \frac{F_1}{A_1} \times \frac{L_1}{\Delta L}$$

$$=\frac{F\times4.7}{3.0\times10^{-5}\times\Delta L}$$
 (i)

Young's modulus of the copper wire:

$$Y_2 = \frac{F_2}{A_2} \times \frac{L_2}{\Delta L_2}$$

$$=\frac{F\times3.5}{4.0\times10^{-5}\times\Delta L} \qquad ...(ii)$$

Dividing (i) by (ii), we get:

$$\frac{Y_1}{Y_2} = \frac{4.7 \times 4.0 \times 10^{-5}}{3.0 \times 10^{-5} \times 3.5} = 1.79:1$$

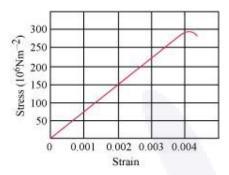
The ratio of Young's modulus of steel to that of copper is 1.79:1.





Question 2:

Figure 8.9 shows the strain-stress curve for a given material. What are (a) Young's modulus and (b) approximate yield strength for this material?



Answer

It is clear from the given graph that for stress 150×10^6 N/m², strain is 0.002.

∴Young's modulus,
$$Y = \frac{\text{Stress}}{\text{Strain}}$$

$$= \frac{150 \times 10^6}{0.002} = 7.5 \times 10^{10} \text{ N/m}^2$$

Hence, Young's modulus for the given material is $7.5 \times 10^{10} \text{ N/m}^2$.

The yield strength of a material is the maximum stress that the material can sustain without crossing the elastic limit.

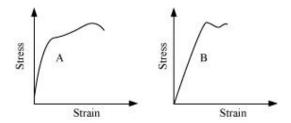
It is clear from the given graph that the approximate yield strength of this material is 300 \times 10⁶ Nm/² or 3 \times 10⁸ N/m².





Question 3:

The stress-strain graphs for materials **A** and **B** are shown in Fig. 8.10.



The graphs are drawn to the same scale.

Which of the materials has the greater Young's modulus?

Which of the two is the stronger material?

Answer

Answer: (a) A (b) A

For a given strain, the stress for material \mathbf{A} is more than it is for material \mathbf{B} , as shown in the two graphs.

Young's modulus =
$$\frac{\text{Stress}}{\text{Strain}}$$

For a given strain, if the stress for a material is more, then Young's modulus is also greater for that material. Therefore, Young's modulus for material **A** is greater than it is for material **B**.

The amount of stress required for fracturing a material, corresponding to its fracture point, gives the strength of that material. Fracture point is the extreme point in a stress-strain curve. It can be observed that material **A** can withstand more strain than material **B**. Hence, material **A** is stronger than material **B**.

Question 4:

Read the following two statements below carefully and state, with reasons, if it is true or false.





The Young's modulus of rubber is greater than that of steel;

The stretching of a coil is determined by its shear modulus.

Answer

Answer: (a) False (b) True

For a given stress, the strain in rubber is more than it is in steel.

Young's modulus,
$$Y = \frac{\text{Stress}}{\text{Strain}}$$

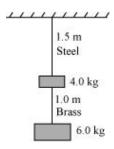
For a constant stress:
$$Y \propto \frac{1}{\text{Strain}}$$

Hence, Young's modulus for rubber is less than it is for steel.

Shear modulus is the ratio of the applied stress to the change in the shape of a body. The stretching of a coil changes its shape. Hence, shear modulus of elasticity is involved in this process.

Question 5:

Two wires of diameter 0.25 cm, one made of steel and the other made of brass are loaded as shown in Fig. 8.11. The unloaded length of steel wire is 1.5 m and that of brass wire is 1.0 m. Compute the elongations of the steel and the brass wires.







Answer

Elongation of the steel wire = 1.49×10^{-4} m

Elongation of the brass wire = 1.3×10^{-4} m

Diameter of the wires, d = 0.25 m

Hence, the radius of the wires, $r = \frac{d}{2} = 0.125$ cm

Length of the steel wire, $L_1 = 1.5 \text{ m}$

Length of the brass wire, $L_2 = 1.0 \text{ m}$

Total force exerted on the steel wire:

$$F_1 = (4+6) \text{ g} = 10 \times 9.8 = 98 \text{ N}$$

Young's modulus for steel:

$$Y_{1} = \frac{\left(\frac{F_{1}}{A_{1}}\right)}{\left(\frac{\Delta L_{1}}{L_{1}}\right)}$$

Where,

 ΔL_1 = Change in the length of the steel wire

 A_1 = Area of cross-section of the steel wire = πr_1^2

Young's modulus of steel, $Y_1 = 2.0 \times 10^{11} \text{ Pa}$

$$\therefore \Delta L_1 = \frac{F_1 \times L_1}{A_1 \times Y_1} = \frac{F_1 \times L_1}{\pi r_1^2 \times Y_1}$$

$$= \frac{98 \times 1.5}{\pi \left(0.125 \times 10^{-2}\right)^2 \times 2 \times 10^{11}} = 1.49 \times 10^{-4} \text{ m}$$

Total force on the brass wire:

$$F_2 = 6 \times 9.8 = 58.8 \text{ N}$$





Young's modulus for brass:

$$Y_2 = \frac{\left(\frac{F_2}{A_2}\right)}{\left(\frac{\Delta L_2}{L_2}\right)}$$

Where,

 ΔL_2 = Change in length

 A_2 = Area of cross-section of the brass wire

$$\therefore \Delta L_2 = \frac{F_2 \times L_2}{A_2 \times Y_2} = \frac{F_2 \times L_2}{\pi r_2^2 \times Y_2}$$

$$= \frac{58.8 \times 1.0}{\pi \times \left(0.125 \times 10^{-2}\right)^2 \times \left(0.91 \times 10^{11}\right)} = 1.3 \times 10^{-4} \text{ m}$$

Elongation of the steel wire = 1.49×10^{-4} m

Elongation of the brass wire = 1.3×10^{-4} m

Question 6:

The edge of an aluminium cube is 10 cm long. One face of the cube is firmly fixed to a vertical wall. A mass of 100 kg is then attached to the opposite face of the cube. The shear modulus of aluminium is 25 GPa. What is the vertical deflection of this face?

Answer

Edge of the aluminium cube, L = 10 cm = 0.1 m

The mass attached to the cube, m = 100 kg

Shear modulus (η) of aluminium = 25 GPa = 25 \times 10⁹ Pa





Shear modulus,
$$\eta = \frac{\text{Shear stress}}{\text{Shear strain}} = \frac{\frac{F}{A}}{\frac{L}{\Delta L}}$$
Where,

$$F = \text{Applied force} = mg = 100 \times 9.8 = 980 \text{ N}$$

A =Area of one of the faces of the cube = $0.1 \times 0.1 = 0.01 \text{ m}^2$

 ΔL = Vertical deflection of the cube

$$\therefore \Delta L = \frac{FL}{A\eta}$$

$$=\frac{980\times0.1}{10^{-2}\times\left(25\times10^{9}\right)}$$

$$= 3.92 \times 10^{-7} \,\mathrm{m}$$

The vertical deflection of this face of the cube is 3.92×10^{-7} m.

Question 7:

Four identical hollow cylindrical columns of mild steel support a big structure of mass 50,000 kg. The inner and outer radii of each column are 30 cm and 60 cm respectively. Assuming the load distribution to be uniform, calculate the compressional strain of each column.

Answer

Mass of the big structure, M = 50,000 kg

Inner radius of the column, r = 30 cm = 0.3 m

Outer radius of the column, R = 60 cm = 0.6 m

Young's modulus of steel, $Y = 2 \times 10^{11} \text{ Pa}$





Total force exerted, $F = Mg = 50000 \times 9.8 \text{ N}$

Stress = Force exerted on a single column =
$$\frac{50000 \times 9.8}{4} = 122500 \text{ N}$$

Young's modulus,
$$Y = \frac{\text{Strcss}}{\text{Strain}}$$

$$Strain = \frac{\frac{F}{A}}{Y}$$

Where,

Area,
$$A = \pi (R^2 - r^2) = \pi ((0.6)^2 - (0.3)^2)$$

Strain =
$$\frac{122500}{\pi \left[\left(0.6 \right)^2 - \left(0.3 \right)^2 \right] \times 2 \times 10^{11}} = 7.22 \times 10^{-7}$$

Hence, the compressional strain of each column is 7.22×10^{-7} .

Question 8:

A piece of copper having a rectangular cross-section of $15.2 \text{ mm} \times 19.1 \text{ mm}$ is pulled in tension with 44,500 N force, producing only elastic deformation. Calculate the resulting strain?

Answer

Length of the piece of copper, $l = 19.1 \text{ mm} = 19.1 \times 10^{-3} \text{ m}$

Breadth of the piece of copper, $b = 15.2 \text{ mm} = 15.2 \times 10^{-3} \text{ m}$

Area of the copper piece:

$$A = l \times b$$

$$=19.1\times10^{-3}\times15.2\times10^{-3}$$





$$= 2.9 \times 10^{-4} \text{ m}^2$$

Tension force applied on the piece of copper, F = 44500 N

Modulus of elasticity of copper, $\eta = 42 \times 10^9 \text{ N/m}^2$

Modulus of elasticity, $\eta = \frac{Stress}{Strain} = \frac{\frac{F}{A}}{Strain}$

$$\therefore \text{Strain} = \frac{F}{A\eta}$$

$$=\frac{44500}{2.9\times10^{-4}\times42\times10^{9}}$$

$$=3.65\times10^{-3}$$

Question 9:

A steel cable with a radius of 1.5 cm supports a chairlift at a ski area. If the maximum stress is not to exceed 10^8 N m⁻², what is the maximum load the cable can support?

Answer

Radius of the steel cable, r = 1.5 cm = 0.015 m

Maximum allowable stress = 10^8 N m⁻²

Maximum stress = Area of cross-section

∴Maximum force = Maximum stress × Area of cross-section

$$=10^8 \times \pi (0.015)^2$$

$$= 7.065 \times 10^4 \text{ N}$$

Hence, the cable can support the maximum load of 7.065×10^4 N.





Question 10:

A rigid bar of mass 15 kg is supported symmetrically by three wires each 2.0 m long. Those at each end are of copper and the middle one is of iron. Determine the ratio of their diameters if each is to have the same tension.

Answer

The tension force acting on each wire is the same. Thus, the extension in each case is the same. Since the wires are of the same length, the strain will also be the same.

The relation for Young's modulus is given as:

$$Y = \frac{\text{Stress}}{\text{Strain}} = \frac{\frac{F}{A}}{\text{Strain}} = \frac{\frac{4F}{\pi d^2}}{\text{Strain}}$$
 (i)

Where,

F =Tension force

A =Area of cross-section

d = Diameter of the wire

It can be inferred from equation (i) that
$$Y \propto \frac{1}{d^2}$$

Young's modulus for iron, $Y_1 = 190 \times 10^9 \text{ Pa}$

Diameter of the iron wire = d_1

Young's modulus for copper, $Y_2 = 110 \times 10^9 \text{ Pa}$

Diameter of the copper wire = d_2

Therefore, the ratio of their diameters is given as:

$$\frac{d_2}{d_1} = \sqrt{\frac{Y_1}{Y_2}} = \sqrt{\frac{190 \times 10^9}{110 \times 10^9}} = \sqrt{\frac{19}{11}} = 1.31:1$$





Question 11:

A 14.5 kg mass, fastened to the end of a steel wire of unstretched length 1.0 m, is whirled in a vertical circle with an angular velocity of 2 rev/s at the bottom of the circle. The cross-sectional area of the wire is 0.065 cm². Calculate the elongation of the wire when the mass is at the lowest point of its path.

Answer

Mass,
$$m = 14.5 \text{ kg}$$

Length of the steel wire, l = 1.0 m

Angular velocity, $\omega = 2 \text{ rev/s}$

Cross-sectional area of the wire, $a = 0.065 \text{ cm}^2$

Let δl be the elongation of the wire when the mass is at the lowest point of its path.

When the mass is placed at the position of the vertical circle, the total force on the mass is:

$$F = mg + ml\omega^2$$

$$= 14.5 \times 9.8 + 14.5 \times 1 \times (2)^{2}$$

$$= 200.1 \text{ N}$$

Young's modulus =
$$\frac{Stress}{Strain}$$

$$Y = \frac{\frac{F}{A}}{\frac{\Delta I}{I}} = \frac{F}{A} \frac{I}{\Delta I}$$

$$\therefore \Delta l = \frac{Fl}{AY}$$





Young's modulus for steel = 2×10^{11} Pa

$$\therefore \Delta I = \frac{200.1 \times 1}{0.065 \times 10^{-4} \times 2 \times 10^{11}} = 1539.23 \times 10^{-7}$$

$$=1.539 \times 10^{-4} \text{ m}$$

Hence, the elongation of the wire is 1.539×10^{-4} m.

Question 12:

Compute the bulk modulus of water from the following data: Initial volume = 100.0 litre, Pressure increase = 100.0 atm (1 atm = 1.013×10^5 Pa), Final volume = 100.5 litre. Compare the bulk modulus of water with that of air (at constant temperature). Explain in simple terms why the ratio is so large.

Answer

Initial volume, $V_1 = 100.01 = 100.0 \times 10^{-3} \text{ m}^3$

Final volume, $V_2 = 100.5 \, l = 100.5 \times 10^{-3} \, m^3$

Increase in volume, $\Delta V = V_2 - V_1 = 0.5 \times 10^{-3} \text{ m}^3$

Increase in pressure, $\Delta p = 100.0$ atm = $100 \times 1.013 \times 10^5$ Pa

Bulk modulus
$$=\frac{\Delta p}{\frac{\Delta V}{V_1}} = \frac{\Delta p \times V_1}{\Delta V}$$

$$=\frac{100\times1.013\times10^{5}\times100\times10^{-3}}{0.5\times10^{-3}}$$

$$= 2.026 \times 10^9 \text{ Pa}$$





Bulk modulus of air = 1.0×10^5 Pa

$$\therefore \frac{\text{Bulk modulus of water}}{\text{Bulk modulus of air}} = \frac{2.026 \times 10^9}{1.0 \times 10^5} = 2.026 \times 10^4$$

This ratio is very high because air is more compressible than water.

Question 13:

What is the density of water at a depth where pressure is 80.0 atm, given that its density at the surface is 1.03×10^3 kg m⁻³?

Answer

Let the given depth be h.

Pressure at the given depth, p = 80.0 atm = $80 \times 1.01 \times 10^5$ Pa

Density of water at the surface, $\rho_1 = 1.03 \times 10^3 \text{ kg m}^{-3}$

Let ρ_2 be the density of water at the depth h.

Let V_1 be the volume of water of mass m at the surface.

Let V_2 be the volume of water of mass m at the depth h.

Let ΔV be the change in volume.

$$\Delta V = V_1 \, - \, V_2$$

$$= m \left(\frac{1}{\rho_1} - \frac{1}{\rho_2} \right)$$





 \therefore Volumetric strain $=\frac{\Delta V}{V_1}$

$$= m \left(\frac{1}{\rho_1} - \frac{1}{\rho_2} \right) \times \frac{\rho_1}{m}$$

$$\therefore \frac{\Delta V}{V_1} = 1 - \frac{\rho_1}{\rho_2} \qquad \dots (i$$

Bulk modulus, $B = \frac{pV_1}{\Delta V}$

$$\frac{\Delta V}{V_1} = \frac{p}{B}$$

Compressibity of water = $\frac{1}{B}$ = 45.8 × 10⁻¹¹ Pa⁻¹

$$\therefore \frac{\Delta V}{V_1} = 80 \times 1.013 \times 10^5 \times 45.8 \times 10^{-11} = 3.71 \times 10^{-3} \qquad \dots \text{ (ii)}$$

For equations (i) and (ii), we get:

$$1 - \frac{\rho_1}{\rho_2} = 3.71 \times 10^{-3}$$

$$\rho_2 = \frac{1.03 \times 10^3}{1 - \left(3.71 \times 10^{-3}\right)}$$

$$=1.034 \times 10^3 \text{kg m}^{-3}$$

Therefore, the density of water at the given depth (h) is 1.034×10^3 kg m⁻³.

Question 14:

Compute the fractional change in volume of a glass slab, when subjected to a hydraulic pressure of 10 atm.

Answer





Hydraulic pressure exerted on the glass slab, p = 10 atm = $10 \times 1.013 \times 10^5$ Pa

Bulk modulus of glass, $B = 37 \times 10^9 \text{ Nm}^{-2}$

Bulk modulus,
$$B = \frac{p}{\frac{\Delta V}{V}}$$

Where,

$$\frac{\Delta V}{V} = \text{Fractional change in volume}$$

$$\therefore \frac{\Delta V}{V} = \frac{p}{B}$$

$$= \frac{10 \times 1.013 \times 10^5}{37 \times 10^9}$$

$$= 2.73 \times 10^{-5}$$

Hence, the fractional change in the volume of the glass slab is 2.73×10^{-5} .

Question 15:

Determine the volume contraction of a solid copper cube, 10 cm on an edge, when subjected to a hydraulic pressure of 7.0×10^6 Pa.

Answer

Length of an edge of the solid copper cube, l = 10 cm = 0.1 m

Hydraulic pressure, $p = 7.0 \times 10^6 \text{ Pa}$

Bulk modulus of copper, $B = 140 \times 10^9 \text{ Pa}$





Bulk modulus,
$$B = \frac{p}{\frac{\Delta V}{V}}$$

Where,

$$\frac{\Delta V}{V} = \text{Volumetric strain}$$

 ΔV = Change in volume

V =Original volume.

$$\Delta V = \frac{pV}{B}$$

Original volume of the cube, $V = l^3$

$$\therefore \Delta V = \frac{pl^3}{B}$$

$$=\frac{7\times10^6\times(0.1)^3}{140\times10^9}$$

$$= 5 \times 10^{-8} \text{ m}^3$$
$$= 5 \times 10^{-2} \text{ cm}^{-3}$$

Therefore, the volume contraction of the solid copper cube is 5×10^{-2} cm⁻³.

Question 16:

How much should the pressure on a litre of water be changed to compress it by 0.10%?

Answer

Volume of water, V = 1 L

It is given that water is to be compressed by 0.10%.





 \therefore Fractional change, $\frac{\Delta V}{V} = \frac{0.1}{100 \times 1} = 10^{-3}$

Bulk modulus,
$$B = \frac{\rho}{\frac{\Delta V}{V}}$$

$$p = B \times \frac{\Delta V}{V}$$

Bulk modulus of water, $B = 2.2 \times 10^9 \text{ Nm}^{-2}$

$$p = 2.2 \times 10^9 \times 10^{-3}$$

= $2.2 \times 10^6 \text{ Nm}^{-2}$

Therefore, the pressure on water should be 2.2×10^6 Nm⁻².